WELLESLEY COLLEGE

CLASS OF 2020

first destination survey

CAREER outcomes rate



70.21% **employed**

20.63% graduate school 5.83% seeking

2.91% service/volunteer

.42% military

TOP employers

facebook IIII









BRIGHAM AND WOMEN'S HOSPITAL



Bank of America Merrill Lynch





CORNERSTONE RESEARCH

TOP EMPLOYMENT *locations*



Top Locations
Massachusetts (105)
New York (53)
California (29)
Washington, DC (14)
Illinois (7)
Texas (6)
Maine (5)
New Jersey (5)
Pennsylvania (5)

TOP EMPLOYMENT industries



Consulting / Business / Finance (27.84%)



Arts, Communications, Media (8.25%)



Education (17.53%)



Nonprofit, NGO (7.56%)



Internet & Software, Technology / Engineering (14.09%)



Legal (4.47%)



Healthcare, Life Sciences (13.40%)



Government — Local, State, & Federal (3.44%)

Location and industry data includes students reporting full time positions.

TOP job functions

EMPLOYMENT compensation

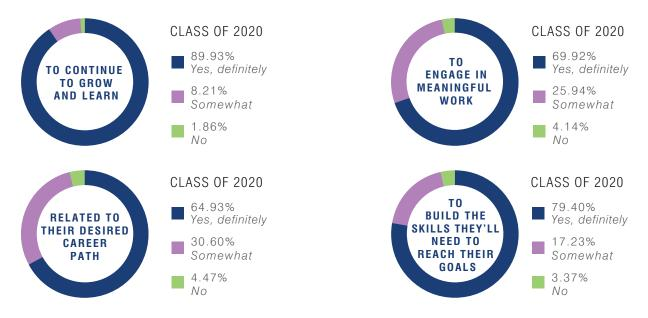


Job function and salary data includes students reporting full time positions.

Compared to an average salary of \$62,486.59 and average bonus of \$10,593.33 in 2019.

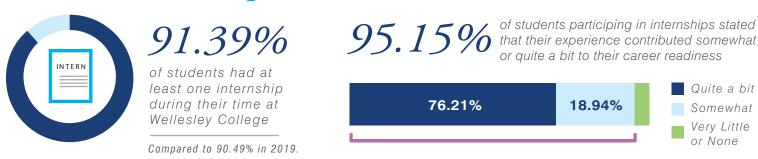
QUALITY OF outcomes

STUDENTS DESCRIBE THEIR POST-GRADUATE PLAN AS AN OPPORTUNITY...



Quality of outcomes data includes students reporting employment, graduate school, service/volunteer, and military.

VALUE OF *internships*



TOP INTERNSHIP EMPLOYERS

















TOP graduate schools



Yale





















GEORGETOWN UNIVERSITY



FELLOWSHIP awards

105

awards to members of the Class of 2020 (includes Wellesley College Graduate Fellowships, Wellesley funded awards, & external fellowship awards)

American Society for Microbiology Undergraduate Research Fellowship (1)

Beckman Scholar (2)

Benjamin A. Gilman International Scholarship (5)

Boren Scholarship (1)

Critical Language Scholarship (1)

Doctor Leila C. Knox Prize in Biology (1)

Fulbright US Student Program (1)

Future Global Leaders Fellowship (1)

Goldwater Scholarship (1)

Jerome A. Schiff Fellowship (17)

Judith Adams '75 Prize for Premedical Students (1)

Katharine Malone Prizes for Academic Excellence (3)

Knapp Social Science Fellowship (2)

Liliane Pingoud Soriano '49 Curatorial Fellowship at the Musee de Louvre-Paris (1)

Mastercard Foundation Scholars Program Entrepreneurship Fund (1)

Match Education (1)

Mayling Soong Fellowships (2)

McNair Scholars Program (13)

Mellon Mays Undergraduate Fellowship (8)

Middlebury Institute of International Studies — Monterey Summer Symposium on Russia Fellowship (1)

National Institute of Standards & Technology Summer Undergraduate Research Fellowship (NIST SURF) (1)

National Science Foundation Graduate Research Fellowship (1) New York City Urban Fellows Program (1)

Oxford Future of Humanity Institute DPhil Scholarship (1)

Pamela Daniels '59 Fellowship (5)

PHENND Fellowship (1)

Samuel and Hilda Levitt Fellowship (8)

Student Library Research Award (1)

Susan Rappaport Knafel '52 Scholarship (2)

Susan Rappaport Knafel '52 Travel Fellowship (1)

Teaching Assistant Program in France (1)

Thomas R. Pickering Foreign Affairs Graduate Fellowship (1)

Urban Teaching Fellowship (1)

Venture for America Fellowship (1)

Watson Fellowship (2)

Wellesley College Graduate Fellowships (12)

Wellesley-Yenching Fellowship Fellowship (1)

CLASS OF 2020 stories



Although ROTC culture was very different from Wellesley life, it was a contrast I really enjoyed, and I felt it made me more well-rounded. It instilled in me a much stronger sense of integrity, authenticity, and compassion that I wouldn't have gotten elsewhere.

Sophie Hill '20 (with Marina Hostrop '20) Wellesley Cadets



By living in vegan communities and exploring their foodscapes—the places, people, production processes, and meanings associated with their food—I hope to understand the lived experiences of being vegan across cultures and find ways to adapt veganism to various cultural contexts and customs.

Yuxi Xia '20, 2020 Watson Fellow



CLASS OF 2020

career impact & trends

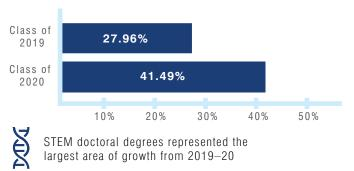
pandemic IMPACT

In the wake of COVID-19, the Class of 2020 began their careers in an unfamiliar employment landscape. Yet, despite the economic downturn, **94%** of the class of 2020 secured first destination opportunities within 6 months of graduation, compared to **96%** of the class of 2019.

Alumnae, staff, and faculty all joined together to strongly support seniors in navigating their transitions. Over **300** alumnae provided direct mentorship to seniors through Career Education's Senior Support Network. This sheet outlines some key outcome comparisons and emerging trends.

doctoral degree PURSUITS

Of the students going to graduate school immediately following graduation, 41.49% pursued doctoral degrees in 2020, compared with 27.96% for the class of 2019 (includes Ph.D, M.D., J.D., and other equivelent doctoral programs)



TRENDS IN service

Service and volunteer work grew from **1.02%** in 2019 to **2.91%** in 2020.

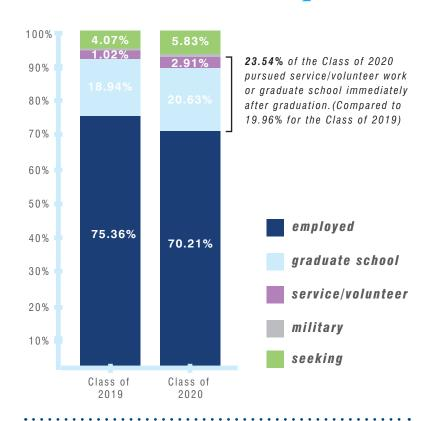
TOP SERVICE ORGANIZATIONS







CAREER OUTCOMES comparison



FIVE YEAR industry trends

